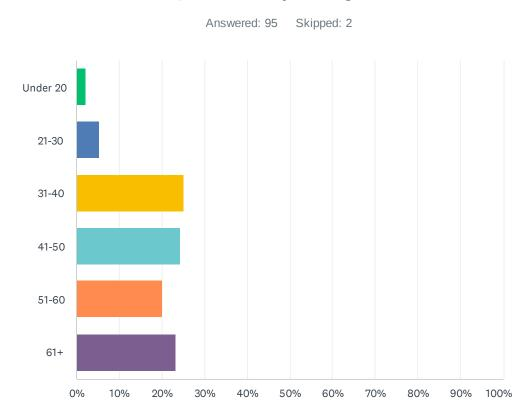


Results from the Bombala, Delegate, Bibbenluke, and Cathcart recycling survey

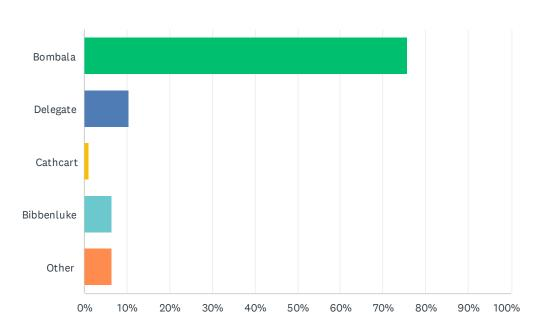
Q1 What is your age?



| ANSWER CHOICES | RESPONSES | |
|----------------|-----------|----|
| Under 20 | 2.11% | 2 |
| 21-30 | 5.26% | 5 |
| 31-40 | 25.26% | 24 |
| 41-50 | 24.21% | 23 |
| 51-60 | 20.00% | 19 |
| 61+ | 23.16% | 22 |
| TOTAL | | 95 |

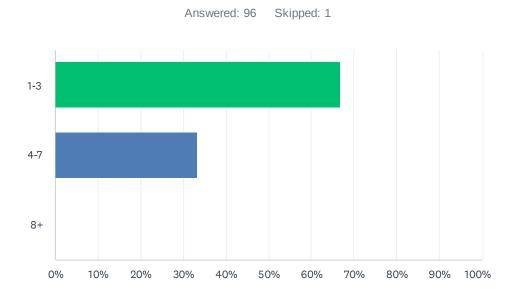
Q2 Where do you live?

Answered: 95 Skipped: 2



| ANSWER CHOICES | RESPONSES | |
|----------------|-----------|----|
| Bombala | 75.79% | 72 |
| Delegate | 10.53% | 10 |
| Cathcart | 1.05% | 1 |
| Bibbenluke | 6.32% | 6 |
| Other | 6.32% | 6 |
| TOTAL | | 95 |

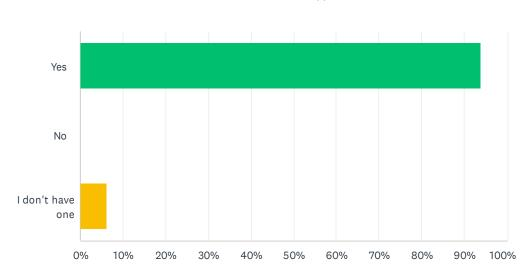
Q3 How many people live in your household?



| ANSWER CHOICES | RESPONSES | |
|----------------|-----------|----|
| 1-3 | 66.67% | 64 |
| 4-7 | 33.33% | 32 |
| 8+ | 0.00% | 0 |
| TOTAL | | 96 |

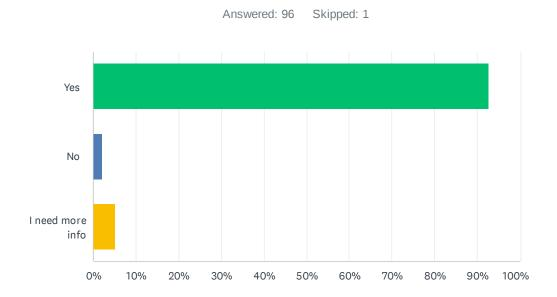
Q4 Do you use your yellow lidded recycling bin?





| ANSWER CHOICES | RESPONSES | |
|------------------|-----------|----|
| Yes | 93.81% | 91 |
| No | 0.00% | 0 |
| I don't have one | 6.19% | 6 |
| TOTAL | | 97 |

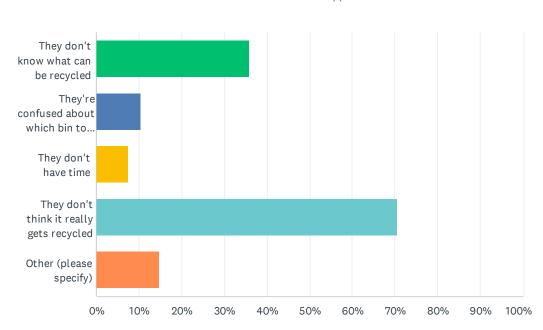
Q5 Do you feel you understand what goes into your yellow lidded recycling bin?



| ANSWER CHOICES | RESPONSES | |
|------------------|-----------|----|
| Yes | 92.71% | 89 |
| No | 2.08% | 2 |
| I need more info | 5.21% | 5 |
| TOTAL | | 96 |

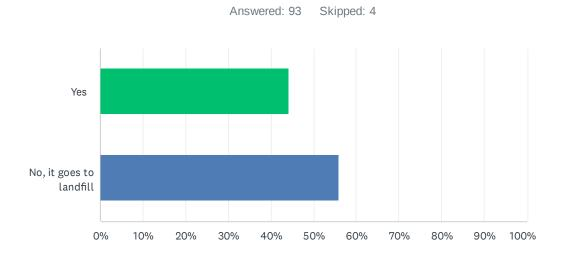
Q6 What do you think prevents people from recycling more?





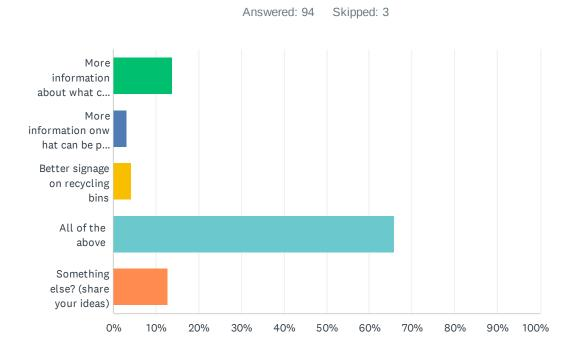
| ANSWER CHOICES | RESPONSES | |
|--|-----------|----|
| They don't know what can be recycled | 35.79% | 34 |
| They're confused about which bin to use | 10.53% | 10 |
| They don't have time | 7.37% | 7 |
| They don't think it really gets recycled | 70.53% | 67 |
| Other (please specify) | 14.74% | 14 |
| Total Respondents: 95 | | |

Q7 Do you believe your recycling actually gets recycled?



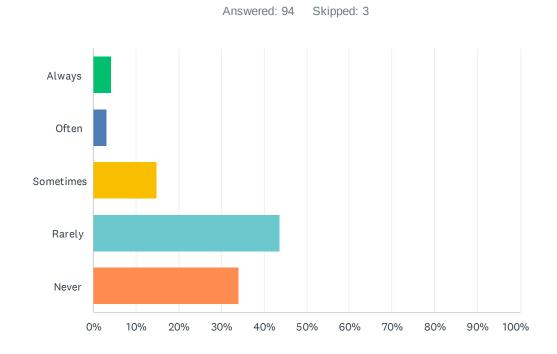
| ANSWER CHOICES | RESPONSES | |
|-------------------------|-----------|----|
| Yes | 44.09% | 41 |
| No, it goes to landfill | 55.91% | 52 |
| TOTAL | | 93 |

Q8 What do you think would encourage people to recycle more?



| ANSWER CHOICES | RESPONSES | |
|---|-----------|----|
| More information about what can happen to recyclables | 13.83% | 13 |
| More information onw hat can be put into recycling bins | 3.19% | 3 |
| Better signage on recycling bins | 4.26% | 4 |
| All of the above | 65.96% | 62 |
| Something else? (share your ideas) | 12.77% | 12 |
| TOTAL | | 94 |

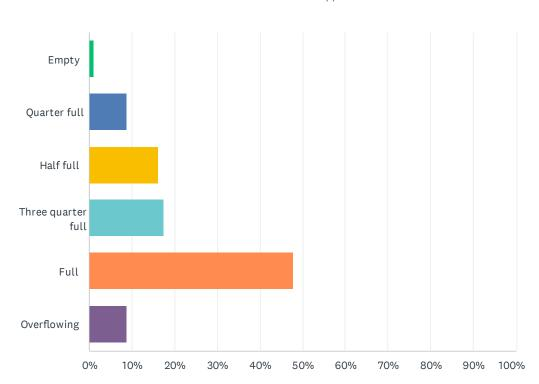
Q10 How often do you forget to take out your recycling bin?



| ANSWER CHOICES | RESPONSES | |
|----------------|-----------|----|
| Always | 4.26% | 4 |
| Often | 3.19% | 3 |
| Sometimes | 14.89% | 14 |
| Rarely | 43.62% | 41 |
| Never | 34.04% | 32 |
| TOTAL | | 94 |

Q11 How full is your recycling bin come bin day?

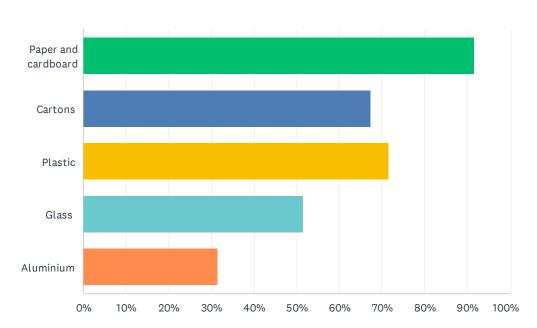




| ANSWER CHOICES | RESPONSES | |
|--------------------|-----------|----|
| Empty | 1.09% | 1 |
| Quarter full | 8.70% | 8 |
| Half full | 16.30% | 15 |
| Three quarter full | 17.39% | 16 |
| Full | 47.83% | 44 |
| Overflowing | 8.70% | 8 |
| TOTAL | | 92 |

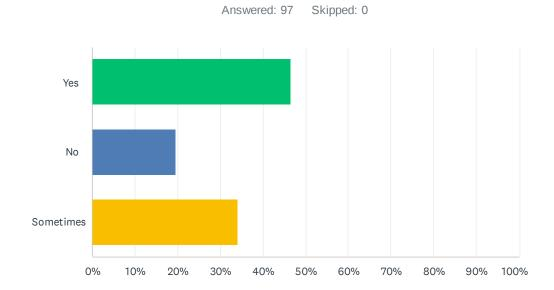
Q12 What material do you recycle most?

Answered: 95 Skipped: 2



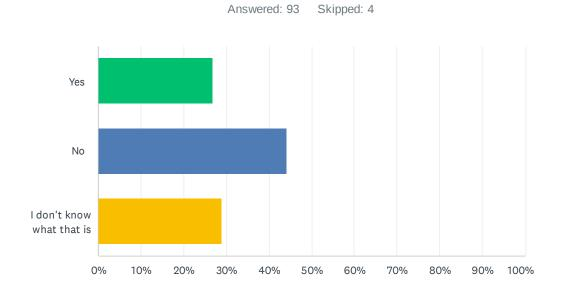
| ANSWER CHOICES | RESPONSES | |
|-----------------------|-----------|----|
| Paper and cardboard | 91.58% | 87 |
| Cartons | 67.37% | 64 |
| Plastic | 71.58% | 68 |
| Glass | 51.58% | 49 |
| Aluminium | 31.58% | 30 |
| Total Respondents: 95 | | |

Q13 Do you rinse out your containers, jars, or bottles before recycling?



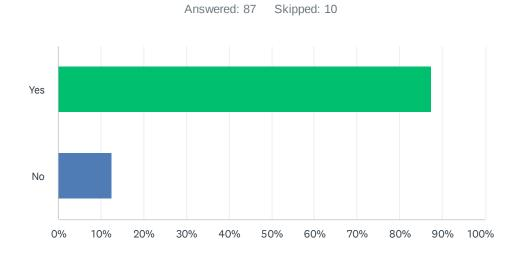
| ANSWER CHOICES | RESPONSES | |
|----------------|-----------|----|
| Yes | 46.39% | 45 |
| No | 19.59% | 19 |
| Sometimes | 34.02% | 33 |
| TOTAL | | 97 |

Q14 Have you ever taken anything to the Community Recycling Centre?



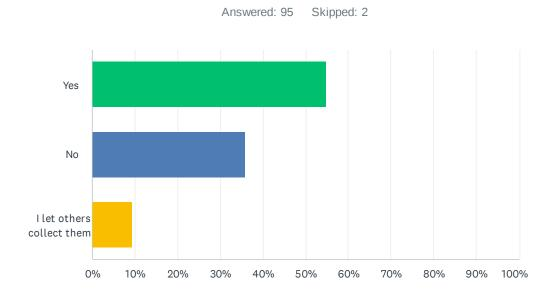
| ANSWER CHOICES | RESPONSES | |
|---------------------------|-----------|----|
| Yes | 26.88% | 25 |
| No | 44.09% | 41 |
| I don't know what that is | 29.03% | 27 |
| TOTAL | | 93 |

Q15 Do you feel there needs to be more recycling bins in public spaces?



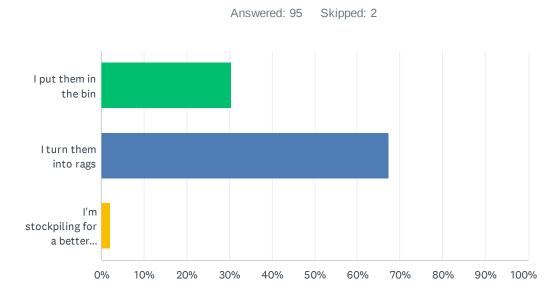
| ANSWER CHOICES | RESPONSES | |
|----------------|-----------|----|
| Yes | 87.36% | 76 |
| No | 12.64% | 11 |
| TOTAL | | 87 |

Q16 Do you use the 10c Container Deposit Scheme (Return and Earn) to recycle participating cans and bottles?



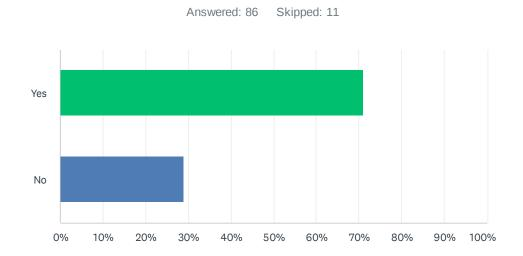
| ANSWER CHOICES | RESPONSES | |
|---------------------------|-----------|----|
| Yes | 54.74% | 52 |
| No | 35.79% | 34 |
| I let others collect them | 9.47% | 9 |
| TOTAL | | 95 |

Q17 What do you do with clothes or textiles that are ready to be thrown out (unable to be donated to second hand shops)?



| ANSWER CHOICES | RESPONSES | |
|---------------------------------------|-----------|----|
| I put them in the bin | 30.53% | 29 |
| I turn them into rags | 67.37% | 64 |
| I'm stockpiling for a better solution | 2.11% | 2 |
| TOTAL | | 95 |

Q18 Would you like to see more recycling education information shared by council?



| ANSWER CHOICES | RESPONSES | |
|----------------|-----------|----|
| Yes | 70.93% | 61 |
| No | 29.07% | 25 |
| TOTAL | | 86 |